


2491 children in long term or temporary



37* children in Protective custody

196* children in **Open** temporary accommodation facilities

598* children in **Insecure** housing conditions

*The above numbers include <u>159</u> separated children, and <u>107 pending transfer</u> to long term or temporary accommodation

3432 children in total out of which: **91,7%** Boys **8,3%** Girls **8,9%** <14 years old

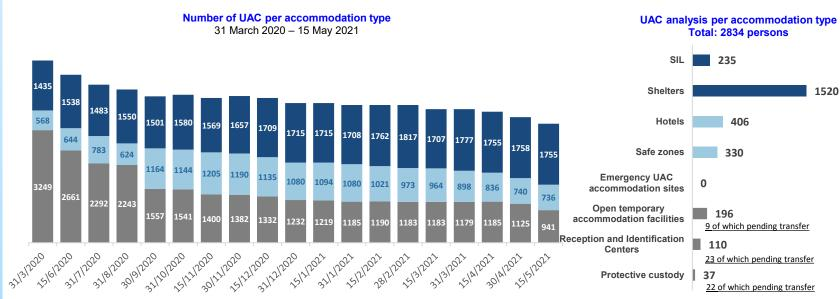
Number of places 2089 Total number of places in long term accommodation (Shelters/SIL) 1431 Total number of places in temporary accommodation (Safe zones/Emergency hotels)

Figures dynamically change and may be adjusted based on verification by EKKA. All figures are based on referrals.

Situation Update: Unaccompanied Children (UAC) in Greece

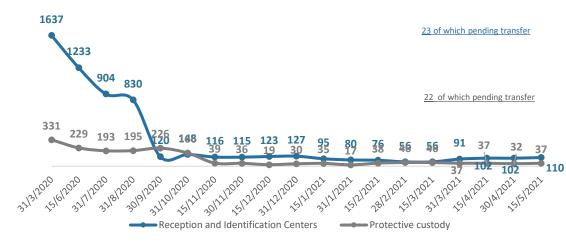


15 May 2021



■ Out of long term or temporary accommodation ■ In temporary accommodation ■ In long term accommodation <u>107 of which pending transfer</u>

Number of UAC in Reception and Identification Centers/Protective Custody 31 March 2020 – 15 May 2021



Additionally, **598** UAC (<u>53 of which</u> <u>pending transfer</u>) have been reported as living in informal/insecure housing conditions such as living temporarily in apartments with others, living in squats, being homeless and moving frequently between different types of accommodation.

The above number includes 14 UAC with no location reported by the referral agent. EKKA is in the process of updating this information.

With support from:



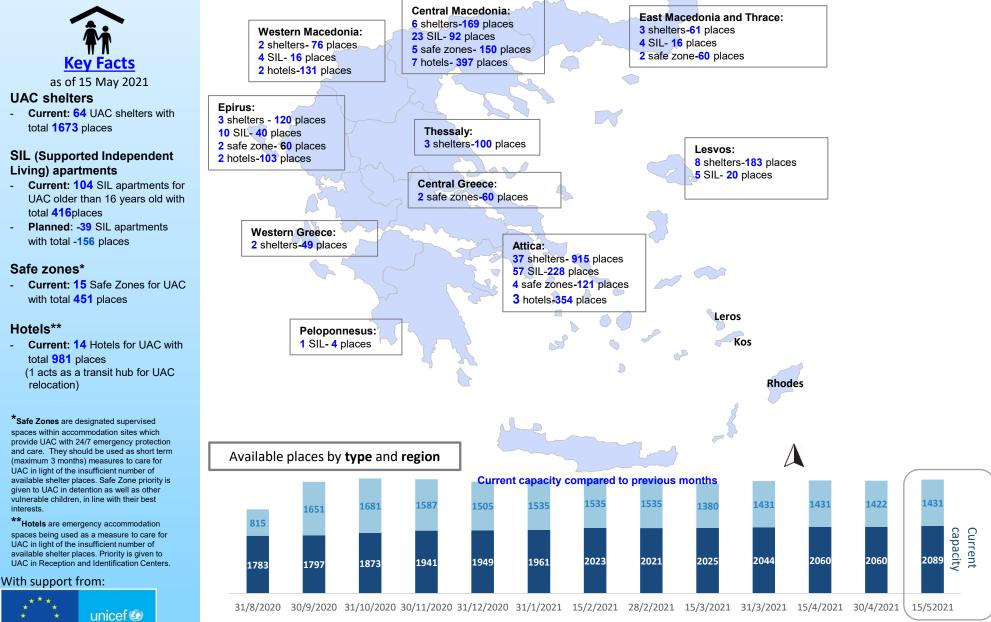
Situation Update: Unaccompanied Children (UAC) in Greece

interests

Number and places of UAC shelters, safe zones, hotels and emergency accommodation sites, 15 May 2021



National Center for Social Solidarity



Total Long term places (Shelters/SIL)

Total temporary places (Safe zones/Hotels/E.A.S.)

Situation Update: Unaccompanied Children (UAC) in Greece

August

September

October

15 May 2021

478

March

239

Apri

Mav

June

35129 Total number of UAC referrals received between January 2016 and April 2021.

295

February

1.063

295

lanuar

49%

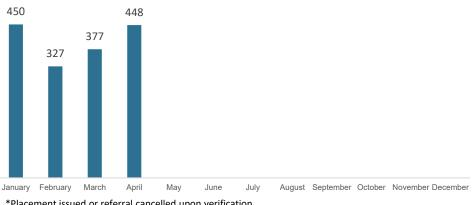
917



Number of UAC Referrals to EKKA by month (updated on a monthly basis) (updated on a monthly basis) 2020 2021 450 448 377 327 532 441 440 366 424 398 362 396 373 294

November December

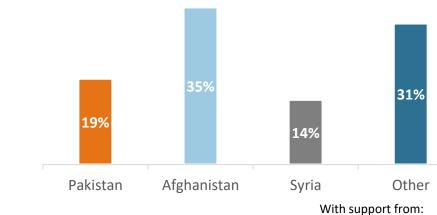
Referrals processed* per month



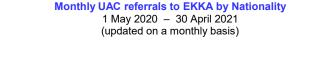
3432 UAC

*Placement issued or referral cancelled upon verification

Estimated UAC population disaggregated by nationality



unicef 🚱



Julv

40% 30% 23% 21% 9% 8% 5/2020 6/2020 7/2020 8/2020 9/2020 10/2020 11/2020 12/2020 1/2021 2/2021 3/2021 4/2021

> Afghanistan ----- Pakistan Other Svria